# **TRIPODS and QUICK RELEASES**

By Matt Muskovac February 2008

# Why Use a Tripod?

- Photographer can be in the picture
- Sharpness
  - "Your best lens is only as good as your tripod"
  - More important at long focal lengths
  - Allows more depth of field
  - Forces you to compose more carefully
    - Sometimes, pretend you only have one remaining shot

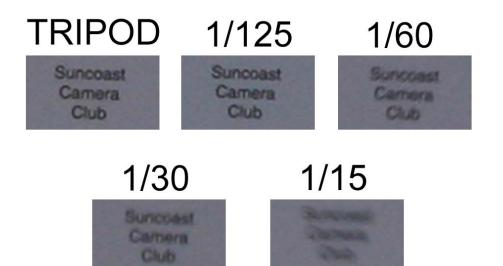
# Hand-Held Rule

•

- OK to handhold if the shutter speed is the reciprocal of the focal length
  - − Example: 100mm  $\rightarrow$  1/100 sec
  - This assumes good technique
  - Image Stabilized (IS) and Vibration Reduction (VR) lenses can tolerate about 2 stops slower
    - Example:  $100 \text{mm} \rightarrow 1/100 \rightarrow 2 \text{ stops} \rightarrow 1/25$

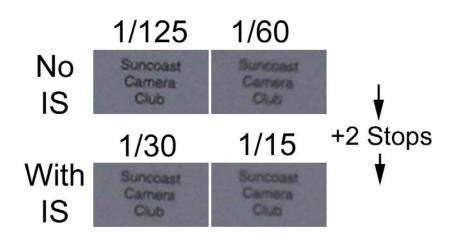
# Tripod vs. Handheld

85mm Lens  $\rightarrow$  135mm Full Frame Equivalent No IS, Actual Pixels @ 300% 14 pt type, 20 ft away



# Handheld With and Without IS

85mm Lens → 135mm Full Frame Equivalent Actual Pixels @ 300%: 14 pt type, 20 ft away



# Good vs. Cheap Tripod

85mm lens, ¼ Sec, No IS, Actual Pixels @ 300%: 14 pt type, 20 ft away



300mm lens, 1/8 Sec, No IS, Actual Pixels @ 200%: 6 pt type, 20 ft away



# **Tripod Leg Types**

- Aluminum
  - Most common
  - 3-section more stable than 4-section
- Carbon Fiber
  - Lightweight
  - More easily damaged
  - Expensive
- Wood
  - Special purpose (large format)
  - Dampens vibrations well

#### Tripod Leg Manufacturers

- Most popular for pros and serious amateurs:
  - Bogen/Manfrotto
  - Gitzo
- Many others are more concerned with gizmos and gadgets than making a solid tripod

# **Tripod Legs**

- Bogen/Manfrotto 3021N
  - Good aluminum legs for all-around use
  - Heavier tripods are available for studio only use
  - Lighter tripods are available for serious hiking
- Gitzo GT2330
  - Gitzo has many other models
  - Talk to a Gitzo user

# **Tripod Bonus Features**

- Leg angle adjustment
  - Legs splay out to get tripod low to the ground
    - Remove 1/2 of Bogen 3021 center column to get lower
- Built-in Level

\_

- Padded Legs
  - Option for many tripods
  - Cheap: pipe insulation & duct tape
  - Won't freeze your hands in cold weather
  - Can rest your tripod on your shoulder when carrying

#### **Tripod Heads**

•

- Pan/Tilt (3D)
  - Best for architecture & still life
    - Not as good for sports & nature
      - Slow to adjust



- Ball
  - Best for sports and nature
  - Allows quick repositioning
  - Good ones have adjustable tension/drag
  - Don't skimp and buy a small ball



- Gimbal
  - Wimberley
  - For large lenses only
  - Camera is well balanced allowing smooth motion in all directions with minimal force
  - Excellent for panning with large lenses



# **Quick Release**

- Bolts to the bottom of camera
- Allows camera to be quickly mounted to tripod
- Eliminates sagging when shooting vertical
  - When shooting vertical with a regular tripod screw mount, the camera wants to rotate

# **Quick Release Types**

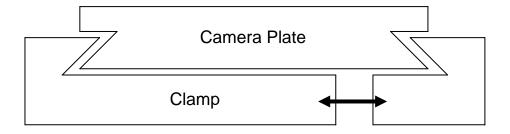
- Arca-Swiss
  - Highly recommended
  - Strong solid dovetail
  - Used by several manufactures
    - Arca Swiss
    - Really Right Stuff
    - Kirk Enterprises
- Others
  - Usually custom to tripod manufacture
  - Some don't prevent vertical sag

### **Custom Quick-Release Plates**

- The best plates are custom designed for your camera
  - Perfect fit
  - Anti-rotation flanges



Really Right Stuff - Canon 30D Plate



# **Quick-Release L-Bracket**

- Keeps lens balanced above the ball when shooting vertical
- Keeps lens position in approximately the same position when switching between horizontal and vertical



# Lens Quick-Release

• Lens plates allow lens to be mounted to the quick release clamp



# **Tripod Technique**

- Use a cable release or timer
- Use mirror lockup if time permits
- Avoid using the center column

# **Tripod Recommendations**

- Good
  - Bogen 3021N legs
  - Bogen 3025 pan/tilt head
- Better
  - Bogen 3021N legs
  - Arca Swiss Z1 sp ball head
  - Really Right Stuff quick-release plate
- Best
  - Gitzo carbon fiber legs
  - Arca Swiss Z1 dp ball head
  - Really Right Stuff quick-release plate

#### **Monopod Recommendations**

- One-handed adjustable monopods
  - Slik E-Z Pod Junior Model 617-200
    - For shorter people or for sitting
  - Bogen / Manfrotto 685B NeoTec Monopod Deluxe
    - For taller people